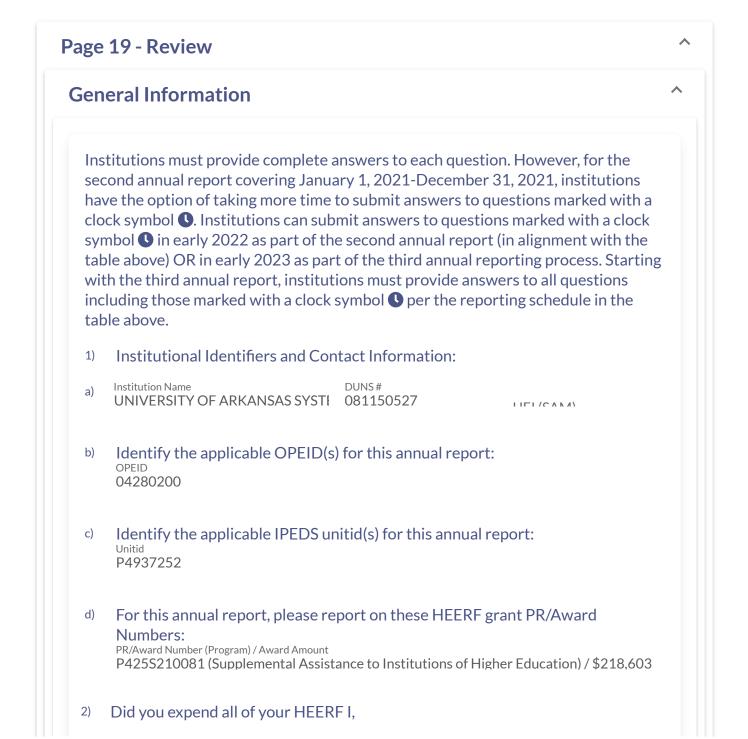


ESF / ESF Reporting / HEER - 081150527 - Year Two - Page 19 - Review

HEER

Recipient Reporting Data Collection -Year Two

Submitted: atubbs@eversity.edu - 4/29/2022, 1:27:27 PM



II, & III funds available prior to the end of the reporting period, making this your final annual report?

Yes	No

Institutions that expended all of their HEERF funds in calendar year 2021 may need to finalize their calendar year 2021 reporting in early 2023 if they choose to delay reporting on the questions labeled with a clock symbol until the early 2023 reporting timeframe.

Websites

^

- 3) Reporting on institution websites:
 - a) HEERF quarterly reporting webpage URL:

 Quarterly Reporting URL

https://eversitv.edu/cares-act-relief-fund/

b) Student Portion Reporting: Provide all active website URLs posted by your campus, or by the institution on behalf of your campus(es), as required by the public posting requirement from the May 13, 2021 notice in the Federal Register for the student portion including any active URLs that provide archived information.

Student Portion URL

https://eversity.edu/cares-act-relief-fund/

See https://www.federalregister.gov/d/2021-10196.

Institutional Portion, (a)(1), (a)(2), and (a)(3) reporting: Provide all active website URLs posted by your campus, or by the institution on behalf of your campus(es), as required by the Quarterly Public Reporting Form for (HEERF I, II, III) (a)(1), (a)(2), and (a)(3) Institutional Portion including any active URLs that provide archived information.

Institutional Portion URL

https://eversity.edu/cares-act-relief-fund/

See https://www2.ed.gov/about/offices/list/ope/heerfreporting.html.

How Aid Helped



- 4) How has HEERF helped your institution and your students?
 - a) HEERF enabled my institution to continue offering planned programs (i.e., programs of study listed in our course catalog) that were at risk of discontinuation due to pandemic-related factors

pandemic	levels					
Strongly disagree	Disagree	Neutral	Agree	Strongly agree	N/A	Unable to Determine
Net price refers to costs covered by students and their families and is calculated by adding tuition, fees, books, supplies, and living costs and subtracting grant and/or scholarship aid (e.g., Pell grants, school-based grants, merit scholarships)						
c) HEERF enabled my institution to keep students enrolled by providing them with electronic devices and Internet access						
Strongly disagree	Disagree	Neutral	Agree	Strongly agree	N/A	Unable to Determine
d) HEERF enabled my institution to keep students enrolled who were at risk of dropping out due to pandemic-related factors by providing direct financial support to students						
of droppin	g out due t	o panden	-			
of droppin financial s	g out due t	o panden	-			
of droppin financial su Strongly disagree HEERF en contractor	g out due t upport to s Disagree abled my ir	o pandem tudents Neutral nstitution ary levels	Agree to keep	ed factors by pi	n/A mploye	g direct Unable to Determine ees, and
of droppin financial su Strongly disagree HEERF en contractor pandemic-	g out due t upport to s Disagree abled my in	o pandem tudents Neutral nstitution ary levels	Agree to keep	Strongly agree	n/A mploye	g direct Unable to Determine ees, and
of droppin financial su Strongly disagree HEERF en contractor pandemic- Strongly disagree HEERF en	g out due tupport to s Disagree abled my interest at full sale related face Disagree abled my ir	o pandem tudents Neutral nstitution ary levels ctors Neutral	Agree to keep who we Agree	Strongly agree faculty, staff, energy at risk of un	ny/A mployeemploy	Unable to Determine ees, and yment due to Unable to Determine

Aid Determination

How did your institution determine which students received emergency financial aid grants to students and how much each student would receive?

Please indicate if any of the following strategies were used at least once during the reporting period

a) Did you ask students to apply for funds?



b) Did you use any institutional administrative data (pre-existing data that did not come from a HEERF-specific application form) in determining the amount of funds awarded to students?

- i) Which of these student factors did you prioritize in the grant determination process?
 - Enrollment intensity (i.e., fulltime/part-time status, number of credits the student is taking, etc.)



2) Location (i.e., branch campus)



3) Pell Grant eligibility



4) FAFSA data elements



5) On-campus/distance education status



6) On-campus/off-campus living arrangements



7) Academic level



8) Other



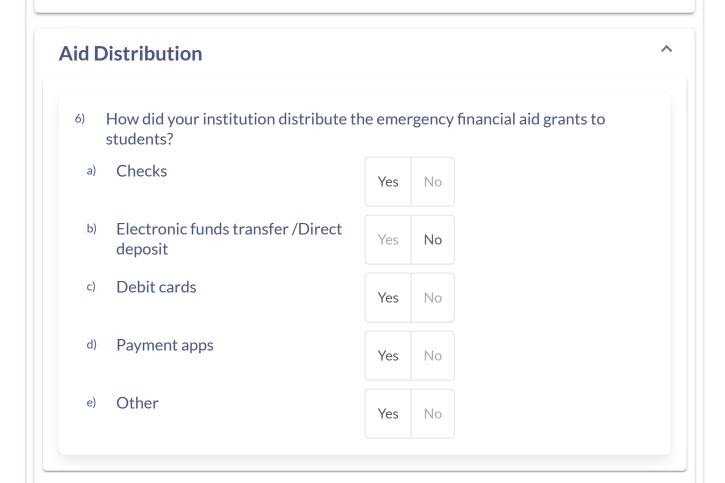
c) Did your institution use a specific methodology to calculate award amounts that is captured in a flowchart, set of equations, a formula, or other documentation?

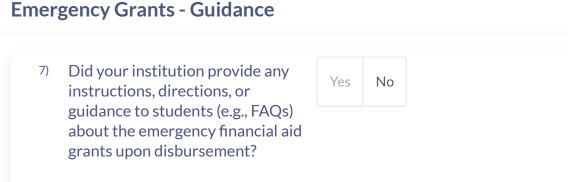


Upload PDF/MS Word document instructions, directions, or guidance. Include screenshots of relevant websites

The grantee has uploaded 1 file(s) in response to this question.

File Name	Size	Last Modified
outline of spending saihe funds.pdf	129.2 KB	4/11/2022, 9:38:20 AM





Upload PDF/MS Word document instructions, directions, or guidance. Include screenshots of relevant websites

The grantee has uploaded 1 file(s) in response to this question.

File Name	Size	Last Modified
email notification for grant award.docx	13.7 KB	4/11/2022, 9:39:34 AM

Emergency Grants - Counts, Student, and Institution Funds



- 8) What percentage of students received emergency grants and how much did students receive in emergency grants by fund type and student type?

 Note: In early 2022, for the second annual report covering January 1, 2021-December 31, 2021, institutions have the option of taking more time to submit answers to questions marked with a clock symbol .

 Institutions can submit answers to questions marked with a clock symbol in early 2022 as part of the second annual report (in alignment with the reporting schedule at the beginning of this data collection form)

 OR in early 2023 along with reporting the third annual report
- a) Complete the following table:

When IPEDS definitions apply (categories labeled with "(IPEDS categories)" in the form), use the same category for each student that is used to report to IPEDS. For the second and third annual HEERF reports (reporting on calendar years 2021 and 2022 in early 2022 and early 2023 respectively), if a student is not reported to IPEDS, for example because they are not enrolled for credit in courses that could lead to an award, then report that student under "Students not categorized in IPEDS." In the fourth, and fifth annual HEERF reports "Students not categorized in IPEDS" will no longer be an option in the form and institutions will need to track all of their students (regardless of if they would be included in IPEDS enrollment counts) and categorize them using the IPEDS classification methodology

Emergency Financial Aid Grants Awarded to Students: Report only disbursements related to Emergency Financial Aid Grants including using those grants to satisfy outstanding accounts. Any disbursements unrelated to Emergency Financial Aid Grants should not be included in the reported expenditures

Number of Students

How many students were enrolled? (unduplicated count for the reporting period)

Number of Undergraduate₆ full-time₇ Pell grant recipients₈

153

Number of Undergraduate₆ full-time₇ Non-Pell grant recipients₉

191

Number of Undergraduate₆ part-time Pell grant recipients 0 Number of Undergraduate₆ part-time Non-Pell grant recipients 0 Number of Graduate full-time recipients 0 Number of Graduate part-time recipients 0 **Total number of Students** 344 Number of HEERF Student Recipients - Emergency Grants to Students (unduplicated) How many students received HEERF emergency financial aid grants? (unduplicated across all HEERF sections) Number of Undergraduate₆ full-time₇ Pell grant recipients₈ 153 Number of Undergraduate₆ full-time₇ Non-Pell grant recipients₉ 191 Number of Undergraduate₆ part-time Pell grant recipients 0 Number of Undergraduate₆ part-time Non-Pell grant recipients 0 Number of Graduate full-time recipients Number of Graduate part-time recipients

0

Total number of Students

344

HEERF (a)(1) Student Aid Portion Amount Disbursed

What was the amount disbursed directly to students as Emergency Financial Aid Grants?

Amount disbursed to Undergraduate₆ full-time₇ Pell grant recipients₈

\$0

Amount disbursed to Undergraduate₆ full-time₇ Non-Pell grant recipients₉

\$0

Amount disbursed to Undergraduate 6 part-time Pell grant recipients

\$0

Amount disbursed to part-time Non-Pell grant recipients

\$0

Amount disbursed to Graduate full-time recipients

\$0

Amount disbursed to Graduate part-time recipients

\$0

Total amount disbursed to Students

\$0.00

HEERF (a)(1) Student Aid Portion Amount Disbursed

What was the amount of Emergency Financial Aid Grants applied to satisfy student's outstanding account balance upon receiving affirmative written consent from students to do so?

If funds were not used for this purpose, report \$0. Include only amounts that benefited students who directly received Emergency Financial Aid Grants.

Amount disbursed to Undergraduate₆ full-time₇ Pell grant recipients₈

\$0

Amount disbursed to Undergraduate 6 full-time 7 Non-Pell grant recipients 9

\$0

Amount disbursed to Undergraduate 6 part-time Pell grant recipients

\$0

Amount disbursed to Undergraduate part-time Non-Pell grant recipients

\$0

Amount disbursed to Graduate full-time recipients

\$0

Amount disbursed to Graduate part-time recipients

\$0

Total amount disbursed to Students

\$0.00

HEERF (a)(1) Institutional Portion Amount Disbursed

What was the amount disbursed directly to students as Emergency Financial Aid Grants?

Amount disbursed to Undergraduate₆ full-time₇ Pell grant recipients₈

\$0

Amount disbursed to Undergraduate full-time, Non-Pell grant recipients,

\$0

Amount disbursed to Undergraduate 6 part-time Pell grant recipients

\$0

Amount disbursed to Undergraduate₆ part-time Non-Pell grant recipients

\$0

Amount disbursed to Graduate full-time recipients

\$0

Amount disbursed to Graduate part-time recipients

\$0

Total amount disbursed to Students

\$0.00

HEERF (a)(1) Institutional Portion Amount Disbursed

What was the amount of Emergency Financial Aid Grants applied to satisfy student's outstanding account balances?

If funds were not used for this purpose, report \$0. Include only amounts that benefited students who directly received Emergency Financial Aid Grants.

Amount disbursed to Undergraduate₆ full-time₇ Pell grant recipients₈

\$0

Amount disbursed to Undergraduate 6 full-time 7 Non-Pell grant recipients 9

\$0

Amount disbursed to Undergraduate 6 part-time Pell grant recipients

\$0

Amount disbursed to Undergraduate₆ part-time Non-Pell grant recipients

\$0

Amount disbursed to Graduate full-time recipients

\$0

Amount disbursed to Graduate part-time recipients

\$0

Total amount disbursed to Students

\$0.00

⁶For students in both undergraduate and graduate categories, classify as a graduate student.

⁷For students who had multiple enrollment intensities, classify as full-time.

⁸Designate the student as a Pell grant recipient if the student was a Pell grant recipient at any time within the applicable reporting period.

⁹Includes non-FAFSA filers.

Emergency Grants - (a)(2), (a)(3), and (a)(4) Funds

- ^
- What percentage of students received emergency grants and how much did students receive in emergency grants by fund type and student type?

 Note: In early 2022, for the second annual report covering January 1, 2021-December 31, 2021, institutions have the option of taking more time to submit answers to questions marked with a clock symbol .

 Institutions can submit answers to questions marked with a clock symbol in early 2022 as part of the second annual report (in alignment with the reporting schedule at the beginning of this data collection form)

 OR in early 2023 along with reporting the third annual report
- a) Complete the following table:

When IPEDS definitions apply (categories labeled with "(IPEDS categories)" in the form), use the same category for each student that is used to report to IPEDS. For the second and third annual HEERF reports (reporting on calendar years 2021 and 2022 in early 2022 and early 2023 respectively), if a student is not reported to IPEDS, for example because they are not enrolled for credit in courses that could lead to an award, then report that student under "Students not categorized in IPEDS." In the fourth, and fifth annual HEERF reports "Students not categorized in IPEDS" will no longer be an option in the form and institutions will need to track all of their students (regardless of if they would be included in IPEDS enrollment counts) and categorize them using the IPEDS classification methodology

Emergency Financial Aid Grants Awarded to Students: Report only disbursements related to Emergency Financial Aid Grants including using those grants to satisfy outstanding accounts. Any disbursements unrelated to Emergency Financial Aid Grants should not be included in the reported expenditures

Undergraduate₆
full-time₇ Pell
grant
recipients₈

Undergraduate₆
full-time₇ NonPell grant
recipients₉

Undergraduate₆ part-time Pell grant recipients Undergraduate₆
part-time NonPell grant
recipients

	Undergraduate ₆ full-time ₇ Pell grant recipients ₈	Undergraduate ₆ full-time ₇ Non- Pell grant recipients ₉	Undergraduate ₆ part-time Pell grant recipients	Undergraduate ₆ part-time Non- Pell grant recipients
HEERF (a)(3) Amount Disbursed (FIPSE & SAIHE) What was the amount disbursed directly to students as Emergency Financial Aid Grants? If funds were not used for this purpose, report \$0. Do NOT include funds from the Institutional Resilience and Expanded Postsecondary Opportunity (IREPO) funds as part of this annual performance report.	Amount \$ 162,750	Amount \$ 55,750	Amount \$ 0	Amount \$ 0

	Undergraduate ₆ full-time ₇ Pell grant recipients ₈	Undergraduate ₆ full-time ₇ Non- Pell grant recipients ₉	Undergraduate ₆ part-time Pell grant recipients	Undergraduate ₆ part-time Non- Pell grant recipients
HEERF (a)(3) Amount Disbursed (FIPSE & SAIHE) What was the amount of Emergency Financial Aid Grants applied to satisfy student's outstanding account balances? If funds were not used for this purpose, report \$0. Include only amounts that benefited students who directly received Emergency Financial Aid Grants. Do NOT include funds from the Institutional Resilience and Expanded Postsecondary Opportunity (IREPO) funds as part of this annual performance report.	Amount	Amount	Amount	Amount
	\$ 0	\$ 0	\$ 0	\$ 0

HEERF (a)(3) Amount Disbursed (FIPSE & SAIHE)

What was the amount disbursed directly to students as

Emergency Financial Aid Grants?

If funds were not used for this purpose, report \$0.

Do NOT include funds from the Institutional Resilience and Expanded Postsecondary Opportunity (IREPO) funds as part of this annual performance report.

Amount disbursed to undergraduate₆ full-time₇ Pell grant recipients₈

\$ 162,750

Amount disbursed to undergraduate full-time Non-Pell grant recipients

\$55,750

Amount disbursed to undergraduate 6 part-time Pell grant recipients

\$0

Amount disbursed to undergraduate 6 part-time Non-Pell grant recipients

\$0

Amount disbursed to graduate full-time recipients

\$0

Amount disbursed to graduate part-time recipients

\$0

Total amount disbursed to Students

\$218,500.00

HEERF (a)(3) Amount Disbursed (FIPSE & SAIHE)

What was the amount of Emergency Financial Aid Grants applied to satisfy student's outstanding account balances?

If funds were not used for this purpose, report \$0. Include only amounts that benefited students who directly received Emergency Financial Aid Grants.

Do NOT include funds from the Institutional Resilience and Expanded Postsecondary Opportunity (IREPO) funds as part of this annual performance report.

Amount disbursed to undergraduate₆ full-time₇ Pell grant recipients₈

\$0

Amount disbursed to undergraduate₆ full-time₇ Non-Pell grant recipients₉

\$0

Amount disbursed to undergraduate 6 part-time Pell grant recipients

\$0

Amount disbursed to undergraduate 6 part-time Non-Pell grant recipients

\$0

Amount disbursed to graduate full-time recipients

\$0

Amount disbursed to graduate part-time recipients

\$0

Total amount disbursed Students

\$0.00

⁶For students in both undergraduate and graduate categories, classify as a graduate student.

⁷For students who had multiple enrollment intensities, classify as full-time.

⁸Designate the student as a Pell grant recipient if the student was a Pell grant recipient at any time within the applicable reporting period.

⁹Includes non-FAFSA filers.

Emergency Grants - Min/Max, Calculated Totals, and Averages

- ^
- 8) What percentage of students received emergency grants and how much did students receive in emergency grants by fund type and student type?

 Note: In early 2022, for the second annual report covering January 1, 2021-December 31, 2021, institutions have the option of taking more time to submit answers to questions marked with a clock symbol .

 Institutions can submit answers to questions marked with a clock symbol in early 2022 as part of the second annual report (in alignment with the reporting schedule at the beginning of this data collection form)

 OR in early 2023 along with reporting the third annual report
- a) Complete the following table:

When IPEDS definitions apply (categories labeled with "(IPEDS categories)" in the form), use the same category for each student that is used to report to IPEDS. For the second and third annual HEERF reports (reporting on calendar years 2021 and 2022 in early 2022 and early 2023 respectively), if a student is not reported to IPEDS, for example because they are not enrolled for credit in courses that could lead to an award, then report that student under "Students not categorized in IPEDS." In the third, fourth, and fifth annual HEERF reports "Students not categorized in IPEDS" will no longer be an option in the form and institutions will need to track all of their students (regardless of if they would be included in IPEDS enrollment counts) and categorize them using the IPEDS classification methodology

Emergency Financial Aid Grants Awarded to Students: Report only disbursements related to Emergency Financial Aid Grants including using those grants to satisfy outstanding accounts. Any disbursements unrelated to Emergency Financial Aid Grants should not be included in the reported expenditures

Minimum and maximum award

Minimum (non-zero amount) combined (combined across HEERF funds) amount awarded to any one student who received any HEERF funds.

 $Amount\ disbursed\ to\ undergraduate_{6}\ full-time_{7}\ Pell\ grant\ recipients_{8}$

\$ 162,750

Amount disbursed to undergraduate₆ full-time₇ Non-Pell grant recipients₉

\$55,750

Amount disbursed to undergraduate₆ part-time Pell grant recipients

\$0

Amount disbursed to undergraduate part-time Non-Pell grant recipients

\$0

Amount disbursed to graduate full-time recipients

\$0

Amount disbursed to graduate part-time recipients

\$0

Overall Minimum

\$55,750.00

Minimum and maximum award

Maximum combined (combined across HEERF funds) amount awarded to any one student who received any HEERF funds.

Amount disbursed to undergraduate 6 full-time 7 Pell grant recipients 8

\$ 162,750

Amount disbursed to undergraduate₆ full-time₇ Non-Pell grant recipients₉

\$55.750

Amount disbursed to undergraduate part-time Pell grant recipients

\$0

Amount disbursed to undergraduate 6 part-time Non-Pell grant recipients

\$0

Amount disbursed to graduate full-time recipients

\$0

Amount disbursed to graduate part-time recipients

\$0

Overall Maximum

\$162,750.00

HEERF Amount of Grants Disbursed

What was the amount of grants disbursed to students through all HEERF funds?

 $Amount\ disbursed\ to\ undergraduate_{6}\ full-time_{7}\ Pell\ grant\ recipients_{8}$

\$162,750.00

Amount disbursed to undergraduate₆ full-time₇ Non-Pell grant recipients₉

\$55,750.00

Amount disbursed to undergraduate 6 part-time Pell grant recipients \$0.00 Amount disbursed to undergraduate 6 part-time Non-Pell grant recipients \$0.00 Amount disbursed to graduate full-time recipients \$0.00 Amount disbursed to graduate part-time recipients \$0.00 Total amount disbursed to Students \$218,500.00 Average HEERF Amount Awarded Among students who received HEERF emergency financial aid grants, what was the average award amount per student? Amount disbursed to undergraduate₆ full-time₇ Pell grant recipients₈ \$1,063.73 Amount disbursed to undergraduate full-time Non-Pell grant recipients \$291.88 Amount disbursed to undergraduate 6 part-time Pell grant recipients Amount disbursed to undergraduate 6 part-time Non-Pell grant recipients Amount disbursed to graduate full-time recipients Amount disbursed to graduate part-time recipients

Total amount disbursed to Students

\$635.17

⁶For students in both undergraduate and graduate categories, classify as a graduate student.

⁷For students who had multiple enrollment intensities, classify as full-time.

⁸Designate the student as a Pell grant recipient if the student was a Pell grant recipient at any time within the applicable reporting period.

⁹Includes non-FAFSA filers.

Emergency Grants - Title IV

- What percentage of students received emergency grants and how much did students receive in emergency grants by fund type and student type?

 Note: In early 2022, for the second annual report covering January 1, 2021-December 31, 2021, institutions have the option of taking more time to submit answers to questions marked with a clock symbol . Institutions can submit answers to questions marked with a clock symbol in early 2022 as part of the second annual report (in alignment with the reporting schedule at the beginning of this data collection form) OR in early 2023 along with reporting the third annual report
- b) Among the students enrolled in your institution, how many were NOT Title IV eligible throughout their enrollment during the reporting period?

 Enrolled Students Not Eligible
 19

Based on the Department's Final Regulations issued on May 14, 2021 (86 FR 26608, available at https://www.federalregister.gov/d/2021-10190), students are not required to be eligible for Title IV student financial aid in order to receive HEERF emergency financial aid grants. Title IV eligibility for this question is based on the number of students for whom the institution has received an Institutional Student Information Record (ISIR) plus the number of students who completed any alternative form developed by the institution. In reporting these data, students should be classified as Title IV eligible if they were determined to be Title IV eligible at any point during the reporting period.

- The percentage of students enrolled in your institution who were NOT Title IV eligible throughout their enrollment during the reporting period is Percentage of Enrolled Students Not Eligible 5.52%
- Among students who received emergency financial aid grants, how many were NOT Title IV eligible throughout their enrollment during the reporting period?

Students Not Eligible Who Received Grants 19

The percentage of students who received emergency financial aid grants who were not Title IV eligible throughout their enrollment during the reporting period is

Percentage of Students Not Eligible Who Received Grants 5.52%

Emergency Grants - Race/Ethnicity



- What percentage of students received emergency grants and how much did students receive in emergency grants by fund type and student type?

 Note: In early 2022, for the second annual report covering January 1, 2021-December 31, 2021, institutions have the option of taking more time to submit answers to questions marked with a clock symbol . Institutions can submit answers to questions marked with a clock symbol in early 2022 as part of the second annual report (in alignment with the reporting schedule at the beginning of this data collection form) OR in early 2023 along with reporting the third annual report
- d) What number of students were enrolled, what number received emergency grants, and how much grant aid did the students receive by IPEDS race/ethnicity categories?

American Indian or Alaska Native

Enrolled student count (unduplicated)

4

Number of students who received at least one Emergency Financial Aid Grant (unduplicated)

4

What was the total amount of Emergency Financial Aid Grants disbursed to students through all HEERF funds?

\$ 2,750

Average HEERF Amount Awarded

\$687.50

Asian

Enrolled student count (unduplicated)

3

Number of students who received at least one Emergency Financial Aid Grant (unduplicated)

3

What was the total amount of Emergency Financial Aid Grants disbursed to students through all HEERF funds?

\$ 1.750

Average HEERF Amount Awarded

\$583.33

Black or African American

Enrolled student count (unduplicated)

87

Number of students who received at least one Emergency Financial Aid Grant (unduplicated)

87

What was the total amount of Emergency Financial Aid Grants disbursed to students through all HEERF funds?

\$59,000

Average HEERF Amount Awarded

\$678.16

Hispanic/Latino

Enrolled student count (unduplicated)

14

Number of students who received at least one Emergency Financial Aid Grant

(unduplicated)

14

What was the total amount of Emergency Financial Aid Grants disbursed to students through all HEERF funds?

\$8.500

Average HEERF Amount Awarded

\$607.14

Native Hawaiian or Other Pacific Islander

Enrolled student count (unduplicated)

1

Number of students who received at least one Emergency Financial Aid Grant (unduplicated)

1

What was the total amount of Emergency Financial Aid Grants disbursed to students through all HEERF funds?

\$750

Average HEERF Amount Awarded

\$750.00

White

Enrolled student count (unduplicated)

204

Number of students who received at least one Emergency Financial Aid Grant (unduplicated)

204

What was the total amount of Emergency Financial Aid Grants disbursed to students through all HEERF funds?

\$ 126,500

Average HEERF Amount Awarded

\$620.10

Two or more races

Enrolled student count (unduplicated)

20

Number of students who received at least one Emergency Financial Aid Grant (unduplicated)

20

What was the total amount of Emergency Financial Aid Grants disbursed to students through all HEERF funds?

\$12,250

Average HEERF Amount Awarded

\$612.50

Race/ethnicity unknown

Enrolled student count (unduplicated)

11

Number of students who received at least one Emergency Financial Aid Grant (unduplicated)

11

What was the total amount of Emergency Financial Aid Grants disbursed to students through all HEERF funds?

\$7,000

Average HEERF Amount Awarded

\$636.36

Nonresident alien

Enrolled student count (unduplicated)

0

Number of students who received at least one Emergency Financial Aid Grant (unduplicated)

0

What was the total amount of Emergency Financial Aid Grants disbursed to students through all HEERF funds?

\$0

Average HEERF Amount Awarded

Students not categorized in IPEDS

Enrolled student count (unduplicated)

0

Number of students who received at least one Emergency Financial Aid Grant (unduplicated)

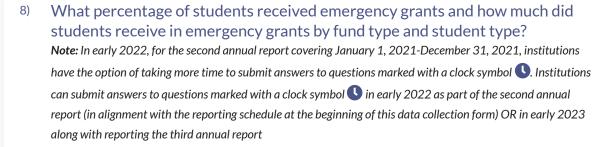
0

What was the total amount of Emergency Financial Aid Grants disbursed to students through all HEERF funds?

\$0

Average HEERF Amount Awarded

Emergency Grants - Gender and Age



e) What number of students were enrolled, what number received emergency grants, and how much grant aid did the students receive by IPEDS gender categories?

Men

Enrolled student count (unduplicated)

90

Number of students who received at least one Emergency Financial Aid Grant (unduplicated)

90

What was the total amount of grants disbursed to students through all HEERF funds?

\$56,250

Average HEERF Amount Awarded

\$625.00

Women

Enrolled student count (unduplicated)

254

Number of students who received at least one Emergency Financial Aid Grant (unduplicated)

254

What was the total amount of grants disbursed to students through all HEERF

funds?

\$ 162,250

Average HEERF Amount Awarded

\$638.78

Students not categorized in IPEDS

Enrolled student count (unduplicated)

0

Number of students who received at least one Emergency Financial Aid Grant (unduplicated)

0

What was the total amount of grants disbursed to students through all HEERF funds?

\$0

Average HEERF Amount Awarded

f) What number of students were enrolled, what number received emergency grants and how much grant aid did the students receive by IPEDS age categories?

Institutions should follow IPEDS Fall enrollment guidelines (https://nces.ed.gov/ipeds/use-the-data/survey-components/8/fall-enrollment) for when to capture a student's age. For example, institutions operating on a traditional academic year calendar (semester, trimester, quarter, or 4-1-4) report Fall enrollment as of the institution's official fall reporting date or October 15. Institutions operating on a calendar that differs by program or that enrolls students on a continuous basis (referred to as program reporters) report Fall enrollment as students enrolled any time during the period August 1 and October 31.

Ages 25 and older

Enrolled student count (unduplicated)

305

Number of students who received at least one Emergency Financial Aid Grant (unduplicated)

305

What was the total amount of grants disbursed to students through all HEERF funds?

\$ 198,250

Average HEERF Amount Awarded

\$650.00

Ages 24 and younger

Enrolled student count (unduplicated)

39

Number of students who received at least one Emergency Financial Aid Grant (unduplicated)

39

What was the total amount of grants disbursed to students through all HEERF funds?

\$20,250

Average HEERF Amount Awarded

\$519.23

Age not available in administrative records (e.g., IPEDS, FAFSA, etc.)

Enrolled student count (unduplicated)

0

Number of students who received at least one Emergency Financial Aid Grant (unduplicated)

0

What was the total amount of grants disbursed to students through all HEERF funds?

\$0

Average HEERF Amount Awarded

Institutional Expenditures



a) Has your institution designated HEERF program funds for a specific purpose or budget objective in future calendar years (for example, operation and maintenance of plant, academic programs, residential programs, future institutional aid)?



No

Yes

1) If no, are HEERF program funds being reserved for use as needed?

i) If no HEERF program funds are being reserved, please explain your institution's approach:

Our institution has expended all but \$103 of the funds received.

b) Provide the total amount of HEERF funds expended during the reporting period on each of the following categories:

Providing additional Emergency Financial Aid Grants to students.

Amount in (a)(1) institutional d... Amount in (a)(2) dollars, if appli... Amount in (a)(3) dollars, if appli... \$0.00 \$218,500.00

Explanatory Notes

Our institution didn't receive funds under the (a)(1) or (a)(2) allocations.

Using Emergency Financial Aid Grants to cover student outstanding

account balances for costs such as debt forgiveness, room, board, tuition, or fees.

Amount in (a)(1) institutional d... \$0.00

Amount in (a)(2) dollars, if appli... \$0.00

Amount in (a)(3) dollars, if appli... \$0.00

Explanatory Notes

Our institution only received the institutional portion, so all funds were disbursed directly to students via electronic deposit. No funds were held.

Indirect cost recovery/facilities and administrative costs charged on the grants.

Amount in (a)(1) institutional d...

Amount in (a)(2) dollars, if appli...

Amount in (a)(3) dollars, if appli...

Explanatory Notes

Our institution only received the institutional portion, so all funds were disbursed directly to students via electronic deposit.

Covering the cost of providing additional technology hardware to students, such as laptops or tablets, or covering the added cost of technology fees.

Amount in (a)(1) institutional d... \$ 0

Amount in (a)(2) dollars, if appli... \$ 0

Amount in (a)(3) dollars, if appli... \diamondsuit \cap

Explanatory Notes

Our institution only received the institutional portion, so all funds were disbursed directly to students via electronic deposit.

Providing or subsidizing the costs of high-speed internet to students or faculty to transition to an online environment.

Amount in (a)(1) institutional d... \$ 0

Amount in (a)(2) dollars, if appli... \$ 0

Amount in (a)(3) dollars, if appli...

Explanatory Notes

Our institution only received the institutional portion, so all funds were disbursed directly to students via electronic deposit.

Subsidizing off-campus housing costs due to dormitory closures or decisions to limit housing to one student per room; subsidizing housing costs to reduce housing density; paying for hotels or other off-campus housing for students who need to be isolated; paying

travel expenses for students who need to leave campus early due to coronavirus infections or campus interruptions.

Amount in (a)(1) institutional d... Amount in (a)(2) dollars, if appli... Amount in (a)(3) dollars, if appli... \$ 0 \$ 0

Explanatory Notes

Our institution only received the institutional portion, so all funds were disbursed directly to students via electronic deposit.

Subsidizing food service to reduce density in eating facilities, to provide pre-packaged meals, or to add hours to food service operations to accommodate social distancing.

Amount in (a)(1) institutional d... \$ 0 Amount in (a)(2) dollars, if appli... \$ 0 \$ 0 \$ 0

Explanatory Notes

Our institution only received the institutional portion, so all funds were disbursed directly to students via electronic deposit.

Costs related to operating additional class sections to enable social distancing, such as those for hiring more instructors and increasing campus hours of operations.

 $\begin{array}{lll} \mbox{Amount in (a)(1) institutional d...} & \mbox{Amount in (a)(2) dollars, if appli...} & \mbox{Amount in (a)(3) dollars, if appli...} \\ \mbox{\$ 0} & \mbox{\$ 0} \\ \end{array}$

Explanatory Notes

Our institution only received the institutional portion, so all funds were disbursed directly to students via electronic deposit.

Campus safety and operations.

Including costs or expenses related to the disinfecting and cleaning of dorms and other campus facilities, purchases of personal protective equipment (PPE), purchases of cleaning supplies, adding personnel to increase the frequency of cleaning, the reconfiguration of facilities to promote social distancing, etc.

Amount in (a)(1) institutional d... Amount in (a)(2) dollars, if appli... Amount in (a)(3) dollars, if appli... \$ 0 \$ 0

Explanatory Notes

Our institution only received the institutional portion, so all funds were disbursed directly to students via electronic deposit.

Purchasing, leasing, or renting additional instructional equipment and

supplies (such as laboratory equipment or computers) to reduce the number of students sharing equipment or supplies during a single class period and to provide time for disinfection between uses.

Amount in (a)(1) institutional d... Amount in (a)(2) dollars, if appli... Amount in (a)(3) dollars, if appli... \$ 0 \$ 0

Explanatory Notes

Our institution only received the institutional portion, so all funds were disbursed directly to students via electronic deposit.

Purchasing faculty and staff training in online instruction; or paying additional funds to staff who are providing training in addition to their regular job responsibilities.

 $\begin{array}{lll} \mbox{Amount in (a)(1) institutional d...} & \mbox{Amount in (a)(2) dollars, if appli...} & \mbox{Amount in (a)(3) dollars, if appli...} \\ \mbox{\$ 0} & \mbox{\$ 0} \\ \end{array}$

Explanatory Notes

Our institution only received the institutional portion, so all funds were disbursed directly to students via electronic deposit.

Purchasing, leasing, or renting additional equipment or software to enable distance learning, or upgrading campus wi-fi access or extending open networks to parking lots or public spaces, etc.

Amount in (a)(1) institutional d... Amount in (a)(2) dollars, if appli... Amount in (a)(3) dollars, if appli... \$ 0 \$ 0

Explanatory Notes

Our institution only received the institutional portion, so all funds were disbursed directly to students via electronic deposit.

Implementing evidence-based practices to monitor and suppress coronavirus in accordance with public health guidelines.

Including funding to cover the cost of vaccine distribution.

Amount in (a)(1) institutional d... Amount in (a)(2) dollars, if appli... Amount in (a)(3) dollars, if appli... \$ O \$ O \$ O

Explanatory Notes

Our institution only received the institutional portion, so all funds were disbursed directly to students via electronic deposit.

Conducting direct outreach to financial aid applicants about the opportunity to receive a financial aid adjustment due to the recent

unemployment of a family member or independent student, or other circumstances, described in section 479A of the Higher Education Act of 1965.

Amount in (a)(1) institutional d... Amount in (a)(2) dollars, if appli... 0 Amount in (a)(3) dollars, if appli... 0 0

Explanatory Notes

Our institution only received the institutional portion, so all funds were disbursed directly to students via electronic deposit.

Replacing lost revenue from all sources.

Please see the Department's HEERF Lost Revenue FAQs (March 19, 2021) for more information regarding what may be appropriately included in an estimate of lost revenue.

 $\begin{array}{lll} \mbox{Amount in (a)(1) institutional d...} & \mbox{Amount in (a)(2) dollars, if appli...} & \mbox{Amount in (a)(3) dollars, if appli...} \\ \mbox{\$ 0} & \mbox{\$ 0} & \mbox{\$ 0} \end{array}$

Explanatory Notes

Our institution only received the institutional portion, so all funds were disbursed directly to students via electronic deposit.

Other Uses of (a)(1) Institutional Portion funds.

Amount in (a)(1) institutional d... \$ 0

Explanatory Notes

Our institution only received the institutional portion of (a)(3) funds, so all funds were disbursed directly to students via electronic deposit.

Other uses of (a)(2) or (a)(3) funds, if applicable.

Amount in (a)(2) dollars, if appli... S O Amount in (a)(3) dollars, if appli... O

Explanatory Notes

Our institution only received the institutional portion of (a)(3) funds, and all funds were disbursed directly to students via electronic deposit.

Annual Institutional Expenditures for each Program

 $\begin{array}{lll} \mbox{Amount in (a)(1) institutional d...} & \mbox{Amount in (a)(2) dollars, if appli...} & \mbox{Amount in (a)(3) dollars, if appli...} \\ \mbox{0.00} & \mbox{0.00} & \mbox{$218,500.00$} \end{array}$

Total of Institutional Annual Expenditures

Lost Revenue

c) Estimate how much of the lost revenue reported above came from revenue lost from each of the following sources:

These categories are the categories described in Question 3 of the HEERF Lost Revenue FAQs (March 19, 2021, available at https://www2.ed.gov/about/offices/list/ope/heerflostrevenuefaqs.pdf).

Academic Resources Estimated Amount \$ 0 Unpaid student accounts receivable or other student account debts (including tuition, fees, and institutional charges)

\$0

Room and board Estimated Amount \$ 0

Enrollment declines, including reduced tuition, fees, and institutional charges Estimated Amount \$ 0 Supported research Estimated Amount \$ 0

Summer terms and camps Estimated Amount \$ 0

Auxiliary services sources Estimated Amount \$ 0 Cancelled ancillary events Estimated Amount \$ 0 Disruption of food service Estimated Amount \$ 0

Dormitory services Estimated Amount \$ 0 Childcare services Estimated Amount \$ 0 Use of facilities or venues, including external events such as weddings, receptions, or conferences (other than facilities associated with sectarian instruction or religious worship)

Estimated Amount \$0

Bookstore revenue Estimated Amount \$ 0

Other operating Parking revenue Royalties Lease revenue Estimated Amount **Estimated Amount** Estimated Amount revenue \$0 \$0 \$0 **Estimated Amount** \$0 Total (a)(1) lost Total (a)(2) lost Total (a)(3) lost TOTAL LOST revenue funds revenue funds revenue funds **REVENUE HEERF** \$0 \$0 \$0 \$0.00 Estimated amounts need to sum to amounts reported in 9b



10) Provide the unduplicated count of students who were enrolled at least once as a degree/certificate seeking student within the reporting period and their enrollment status at the end reporting period. The three statuses (completed, withdrawn, and still enrolled) need to add up to the total number of students enrolled.

Calendar year 2021

a) Complete the following table for the applicable reporting period

Academic level

UNDERGRADUATE STUDENTS

For students in both undergraduate and graduate categories, classify as a graduate student

Number of degree/certificate seeking students

Degree/Cert Seeking Students

Degree/Cert Seeking Student 344

Number of degree/cert. seeking students who completed a program at your institution

Students Completed 27

Number of degree/cert. seeking students who did not complete but were still enrolled at your institution

Students Did Not Complete 286

Number of degree/cert. seeking students who did not complete and withdrew from your institution

Students Withdrew 31

Academic level

GRADUATE STUDENTS

For students in both undergraduate and graduate categories, classify as a graduate student

Number of degree/certificate seeking students

Degree/Cert Seeking Students

Number of degree/cert. seeking students who completed a program at your institution

Students Completed

Number of degree/cert. seeking students who did not complete but were still enrolled at your institution

Students Did Not Complete

Number of degree/cert. seeking students who did not complete and withdrew from your institution

Students Withdrew

Pell grant status (undergraduates only)



PELL GRANT RECIPIENTS

Designate the student as a Pell grant recipient if the student was a Pell grant recipient at any time within the applicable reporting period

Number of degree/certificate seeking students

Degree/Cert Seeking Students 153

Number of degree/cert. seeking students who completed a program at

your institution

Students Completed

Number of degree/cert. seeking students who did not complete but were still enrolled at your institution

Students Did Not Complete 136

Number of degree/cert. seeking students who did not complete and withdrew from your institution

Students Withdrew

Pell grant status (undergraduates only)
NON-PELL GRANT RECIPIENTS

Designate the student as a Pell grant recipient if the student was a Pell grant recipient at any time

Number of degree/certificate seeking students

Degree/Cert Seeking Students 191

within the applicable reporting period

Number of degree/cert. seeking students who completed a program at your institution

Students Completed 19

Number of degree/cert. seeking students who did not complete but were still enrolled at your institution

Students Did Not Complete 150

Number of degree/cert. seeking students who did not complete and withdrew from your institution

Students Withdrew 22

Enrollment intensity **U**

PART-TIME

For students who had multiple enrollment intensities, classify as full-time

Number of degree/certificate seeking students

Degree/Cert Seeking Students

0

Number of degree/certificate seeking students who completed a program at your institution

Students Completed

(

Number of degree/certificate seeking students who did not complete but were still enrolled at your institution (i.e., last enrollment record at the end of the reporting period is not a withdraw record)

Students Did Not Complete

0

Number of degree/certificate seeking students who did not complete and withdrew from your institution (i.e., no completion record and the last enrollment record at the end of the reporting period is a withdraw record)

Students Withdrew

0

Enrollment intensity
FULL-TIME

For students who had multiple enrollment intensities, classify as full-time

Number of degree/certificate seeking students
Degree/Cert Seeking Students
344

Number of degree/certificate seeking students who completed a program at your institution

Students Completed

27

Number of degree/certificate seeking students who did not complete but were still enrolled at your institution (i.e., last enrollment record at the end of the reporting period is not a withdraw record)

Students Did Not Complete

286

Number of degree/certificate seeking students who did not complete and withdrew from your institution (i.e., no completion record and the last enrollment record at the end of the reporting period is a withdraw record)

Students Withdrew

31

Calendar year 2020



b) Complete the following table

This table provides a historical comparison point for the current reporting period and since it is historical information it does not have to be updated on an annual basis. Institutions should submit responses in the early 2022 data collection process. However, if institutions need more time, they can submit responses in the early 2023 data collection process

Academic level U

UNDERGRADUATE STUDENTS

For students in both undergraduate and graduate categories, classify as a graduate student

Number of degree/certificate seeking students

Degree/Cert Seeking Students 245

Number of degree/cert. seeking students who completed a program at your institution

Students Completed 25

Number of degree/cert. seeking students who did not complete but were still enrolled at your institution

Students Did Not Complete 196

Number of degree/cert. seeking students who did not complete and withdrew from your institution

Students Withdrew 24

Academic level U

GRADUATE STUDENTS

For students in both undergraduate and graduate categories, classify as a graduate student

Number of degree/certificate seeking students

Degree/Cert Seeking Students

Number of degree/cert. seeking students who completed a program at your institution

Students Completed

C

Number of degree/cert. seeking students who did not complete but

were still enrolled at your institution

Students Did Not Complete

Number of degree/cert. seeking students who did not complete and withdrew from your institution

Students Withdrew

Pell grant status (undergraduates only)



PELL GRANT RECIPIENTS

Designate the student as a Pell grant recipient if the student was a Pell grant recipient at any time within the applicable reporting period

Number of degree/certificate seeking students

Degree/Cert Seeking Students 161

Number of degree/cert. seeking students who completed a program at your institution

Students Completed 18

Number of degree/cert. seeking students who did not complete but were still enrolled at your institution

Students Did Not Complete 130

Number of degree/cert. seeking students who did not complete and withdrew from your institution

Students Withdrew 13

Pell grant status (undergraduates only)



NON-PELL GRANT RECIPIENTS

Designate the student as a Pell grant recipient if the student was a Pell grant recipient at any time within the applicable reporting period

Number of degree/certificate seeking students

Degree/Cert Seeking Students 84

Number of degree/cert. seeking students who completed a program at your institution

Students Completed

7

Number of degree/cert. seeking students who did not complete but were still enrolled at your institution

Students Did Not Complete

66

Number of degree/cert. seeking students who did not complete and withdrew from your institution

Students Withdrew 11

Enrollment intensity



For students who had multiple enrollment intensities, classify as full-time

Number of degree/certificate seeking students

Degree/Cert Seeking Students

Number of degree/certificate seeking students who completed a program at your institution

Students Completed

Number of degree/certificate seeking students who did not complete but were still enrolled at your institution (i.e., last enrollment record at the end of the reporting period is not a withdraw record) Students Did Not Complete

Number of degree/certificate seeking students who did not complete and withdrew from your institution (i.e., no completion record and the last enrollment record at the end of the reporting period is a withdraw record)

Students Withdrew

Enrollment intensity **(**



For students who had multiple enrollment intensities, classify as full-time

Number of degree/certificate seeking students

Degree/Cert Seeking Students 245

Number of degree/certificate seeking students who completed a

program at your institution

Students Completed 25

Number of degree/certificate seeking students who did not complete but were still enrolled at your institution (i.e., last enrollment record at the end of the reporting period is not a withdraw record)

Students Did Not Complete

Students Did Not Complete

196

Number of degree/certificate seeking students who did not complete and withdrew from your institution (i.e., no completion record and the last enrollment record at the end of the reporting period is a withdraw record)

Students Withdrew 24

Calendar year 2019 •



c) Complete the following table

This table provides a historical comparison point for the current reporting period and since it is historical information it does not have to be updated on an annual basis. Institutions should submit responses in the early 2022 data collection process. However, if institutions need more time, they can submit responses in the early 2023 data collection process

Academic level U

UNDERGRADUATE STUDENTS

For students in both undergraduate and graduate categories, classify as a graduate student

Number of degree/certificate seeking students

Degree/Cert Seeking Students 166

Number of degree/cert. seeking students who completed a program at your institution

Students Completed 24

Number of degree/cert. seeking students who did not complete but were still enrolled at your institution

Students Did Not Complete 123

Number of degree/cert. seeking students who did not complete and withdrew from your institution

Students Withdrew 19

> Academic level **GRADUATE STUDENTS**

For students in both undergraduate and graduate categories, classify as a graduate student

Number of degree/certificate seeking students

Degree/Cert Seeking Students

Number of degree/cert. seeking students who completed a program at your institution

Students Completed

Number of degree/cert. seeking students who did not complete but were still enrolled at your institution

Students Did Not Complete

Number of degree/cert. seeking students who did not complete and withdrew from your institution

Students Withdrew

Pell grant status (undergraduates only)



PELL GRANT RECIPIENTS

Designate the student as a Pell grant recipient if the student was a Pell grant recipient at any time within the applicable reporting period

Number of degree/certificate seeking students

Degree/Cert Seeking Students 120

Number of degree/cert. seeking students who completed a program at your institution

Students Completed 20

Number of degree/cert. seeking students who did not complete but

were still enrolled at your institution

Students Did Not Complete

87

Number of degree/cert. seeking students who did not complete and withdrew from your institution

Students Withdrew

13

Pell grant status (undergraduates only)

NON-PELL GRANT RECIPIENTS

Designate the student as a Pell grant recipient if the student was a Pell grant recipient at any time within the applicable reporting period

Number of degree/certificate seeking students

Degree/Cert Seeking Students

46

Number of degree/cert. seeking students who completed a program at your institution

Students Completed

4

Number of degree/cert. seeking students who did not complete but were still enrolled at your institution

Students Did Not Complete

36

Number of degree/cert. seeking students who did not complete and withdrew from your institution

Students Withdrew

4

Enrollment intensity U

PART-TIME

For students who had multiple enrollment intensities, classify as full-time

Number of degree/certificate seeking students

Degree/Cert Seeking Students

(

Number of degree/certificate seeking students who completed a program at your institution

Students Completed

0

Number of degree/certificate seeking students who did not complete but were still enrolled at your institution (i.e., last enrollment record at the end of the reporting period is not a withdraw record)

Students Did Not Complete

Number of degree/certificate seeking students who did not complete and withdrew from your institution (i.e., no completion record and the last enrollment record at the end of the reporting period is a withdraw record)

Students Withdrew

Enrollment intensity
FULL-TIME

For students who had multiple enrollment intensities, classify as full-time

Number of degree/certificate seeking students
Degree/Cert Seeking Students
166

Number of degree/certificate seeking students who completed a program at your institution

Students Completed 24

Number of degree/certificate seeking students who did not complete but were still enrolled at your institution (i.e., last enrollment record at the end of the reporting period is not a withdraw record)

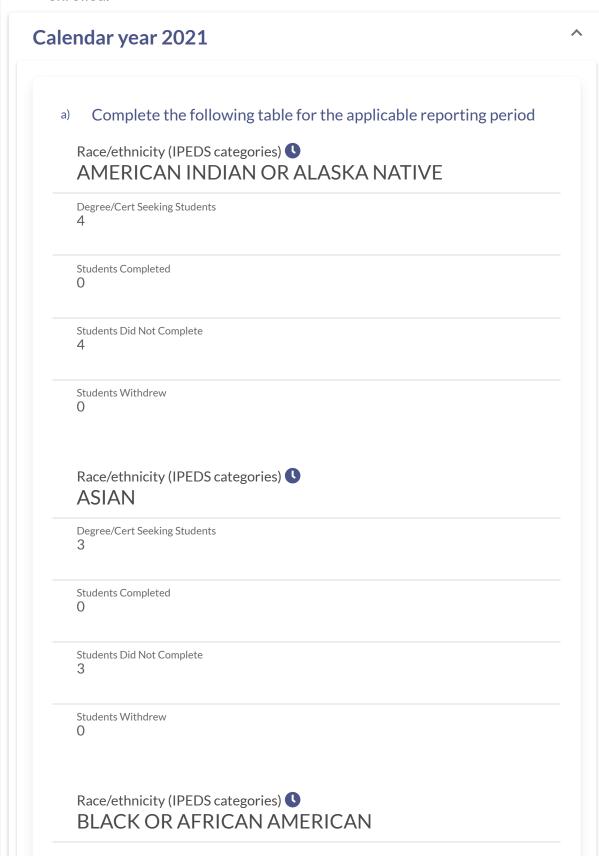
Students Did Not Complete
123

Number of degree/certificate seeking students who did not complete and withdrew from your institution (i.e., no completion record and the last enrollment record at the end of the reporting period is a withdraw record)

Students Withdrew 19

Enrollment - Race

10) Provide the unduplicated count of students who were enrolled at least once as a degree/certificate seeking student within the reporting period and their enrollment status at the end reporting period. The three statuses (completed, withdrawn, and still enrolled) need to add up to the total number of students enrolled.



Degree/Cert Seeking Students 87
Students Completed 5
Students Did Not Complete 72
Students Withdrew 10
Race/ethnicity (IPEDS categories) HISPANIC/LATINO
Degree/Cert Seeking Students 14
Students Completed 1
Students Did Not Complete 12
Students Withdrew 1
Race/ethnicity (IPEDS categories) NATIVE HAWAIIAN OR OTHER PACIFIC ISLANDER
Degree/Cert Seeking Students 1
Students Completed O
Students Did Not Complete 1
Students Withdrew O
Race/ethnicity (IPEDS categories) WHITE

Degree/Cert Seeking Students 204 Students Completed Students Did Not Complete 172 Students Withdrew 13 Race/ethnicity (IPEDS categories) TWO OR MORE RACES Degree/Cert Seeking Students 20 Students Completed Students Did Not Complete 14 Students Withdrew Race/ethnicity (IPEDS categories) **U** RACE/ETHNICITY UNKNOWN Degree/Cert Seeking Students 11 Students Completed Students Did Not Complete Students Withdrew Race/ethnicity (IPEDS categories) **U** NONRESIDENT ALIEN

Students Did Not Complete 0 Students Withdrew 0	Degree/Cert Seeking Students 0	
O Students Withdrew		

Calendar year 2020



Complete the following table b)

This table provides a historical comparison point for the current reporting period and since it is historical information it does not have to be updated on an annual basis. Institutions should submit responses in the early 2022 data collection process. However, if institutions need more time, they can submit responses in the early 2023 data collection process

Race/ethnicity (IPEDS categories)



AMERICAN INDIAN OR ALASKA NATIVE

Degree/Cert Seeking Students

2

Students Completed

Students Did Not Complete

Students Withdrew

Race/ethnicity (IPEDS categories)



ASIAN

Degree/Cert Seeking Students

3

Students Completed 0
Students Did Not Complete 3
Students Withdrew 0
Race/ethnicity (IPEDS categories) BLACK OR AFRICAN AMERICAN
Degree/Cert Seeking Students 64
Students Completed 5
Students Did Not Complete 49
Students Withdrew 10
Race/ethnicity (IPEDS categories) HISPANIC/LATINO
Degree/Cert Seeking Students 9
Students Completed 1
Students Did Not Complete 8
Students Withdrew 0
Race/ethnicity (IPEDS categories) NATIVE HAWAIIAN OR OTHER PACIFIC ISLANDER
Degree/Cert Seeking Students 1

Students Completed Students Did Not Complete Students Withdrew Race/ethnicity (IPEDS categories) **WHITE** Degree/Cert Seeking Students 147 Students Completed 17 Students Did Not Complete 119 Students Withdrew 11 Race/ethnicity (IPEDS categories) TWO OR MORE RACES Degree/Cert Seeking Students 10 Students Completed 0 Students Did Not Complete Students Withdrew Race/ethnicity (IPEDS categories) RACE/ETHNICITY UNKNOWN Degree/Cert Seeking Students

Students Did Not C	Complete
6	
Students Withdrew 1	v
1	
Race/ethnicity	√ (IPEDS categories) U
	DENT ALIEN
Degree/Cert Seekii 0	ng Students
	ed
Students Complete 0	ed
O Students Did Not C	Complete

Calendar year 2019 0

c) Complete the following table

This table provides a historical comparison point for the current reporting period and since it is historical information it does not have to be updated on an annual basis. Institutions should submit responses in the early 2022 data collection process. However, if institutions need more time, they can submit responses in the early 2023 data collection process

Race/ethnicity (IPEDS categories)
AMERICAN INDIAN OR ALASKA NATIVE

Degree/Cert Seeking Students 2

Students Completed

Students Did Not Complete 2
Students Withdrew O
Race/ethnicity (IPEDS categories)
Degree/Cert Seeking Students 1
Students Completed O
Students Did Not Complete 1
Students Withdrew 0
Race/ethnicity (IPEDS categories) BLACK OR AFRICAN AMERICAN Degree/Cert Seeking Students 45
Students Completed 5
5 Students Did Not Complete
5 Students Did Not Complete 34 Students Withdrew
Students Did Not Complete 34 Students Withdrew 6 Race/ethnicity (IPEDS categories)

Students Withdrew 0 Race/ethnicity (IPEDS categories) NATIVE HAWAIIAN OR OTHE Degree/Cert Seeking Students 0	R PACIFIC ISLANDEI
NATIVE HAWAIIAN OR OTHE Degree/Cert Seeking Students	R PACIFIC ISLANDEI
Students Completed 0	
Students Did Not Complete 0	
Students Withdrew 0	
Race/ethnicity (IPEDS categories) WHITE Degree/Cert Seeking Students 98	
Students Completed 16	
Students Did Not Complete 77	
Students Withdrew 5	

Students Withdrew 7		
Race/ethnicity (IPED	S categories) CITY UNKNOWN	
Degree/Cert Seeking Stude 5	nts	
Students Completed 2		
Students Did Not Complete 2		
Students Withdrew 1		
Race/ethnicity (IPED NONRESIDEN		
Degree/Cert Seeking Stude 0	nts	
	nts	
O Students Completed	nts	
Students Completed 0 Students Did Not Complete	nts	
Students Completed 0 Students Did Not Complete 0 Students Withdrew	nts	

10) Provide the unduplicated count of students who were enrolled at least once as a degree/certificate seeking student within the reporting period and their enrollment status at the end reporting period. The three statuses (completed, withdrawn, and still enrolled) need to add up to the total number of students enrolled.

Calendar year 2021 Complete the following table for the applicable reporting period Gender (IPEDS categories) WOMEN Number of degree/certificate seeking students Degree/Cert Seeking Students 254 Number of degree/certificate seeking students who completed a program at your institution Students Completed 19 Number of degree/certificate seeking students who did not complete but were still enrolled at your institution (i.e., last enrollment record at the end of the reporting period is not a withdraw record) Students Did Not Complete 209 Number of degree/certificate seeking students who did not complete and withdrew from your institution (i.e., no completion record and the last enrollment record at the end of the reporting period is a withdraw record) Students Withdrew 26 Gender (IPEDS categories) MEN Number of degree/certificate seeking students Degree/Cert Seeking Students 90 Number of degree/certificate seeking students who completed a

program at your institution

Students Completed **Q**

Number of degree/certificate seeking students who did not complete but were still enrolled at your institution (i.e., last enrollment record at the end of the reporting period is not a withdraw record)

Students Did Not Complete

Number of degree/certificate seeking students who did not complete and withdrew from your institution (i.e., no completion record and the last enrollment record at the end of the reporting period is a withdraw record)

Students Withdrew 5

77

Age (IPEDS categories) AGES 25 AND OLDER

Number of degree/certificate seeking students
Degree/Cert Seeking Students
305

Number of degree/certificate seeking students who completed a program at your institution
Students Completed
27

Number of degree/certificate seeking students who did not complete but were still enrolled at your institution (i.e., last enrollment record at the end of the reporting period is not a withdraw record)

Students Did Not Complete
250

Number of degree/certificate seeking students who did not complete and withdrew from your institution (i.e., no completion record and the last enrollment record at the end of the reporting period is a withdraw record)

Students Withdrew 28

Age (IPEDS categories)
AGES 24 AND YOUNGER

Number of degree/certificate seeking students

Degree/Cert Seeking Students

Number of degree/certificate seeking students who completed a program at your institution

Students Completed

C

Number of degree/certificate seeking students who did not complete but were still enrolled at your institution (i.e., last enrollment record at the end of the reporting period is not a withdraw record)

Students Did Not Complete
36

Number of degree/certificate seeking students who did not complete and withdrew from your institution (i.e., no completion record and the last enrollment record at the end of the reporting period is a withdraw record)

Students Withdrew

3

Age (IPEDS categories) **U**

AGE NOT AVAILABLE IN ADMINISTRATIVE RECORDS (E.G., IPEDS, FAFSA, ETC.)

Number of degree/certificate seeking students

Degree/Cert Seeking Students

 \cap

Number of degree/certificate seeking students who completed a program at your institution

Students Completed

0

Number of degree/certificate seeking students who did not complete but were still enrolled at your institution (i.e., last enrollment record at the end of the reporting period is not a withdraw record)

Students Did Not Complete

C

Number of degree/certificate seeking students who did not complete and withdrew from your institution (i.e., no completion record and the last enrollment record at the end of the reporting period is a withdraw record)

Students Withdrew

()

Calendar year 2020 O



Complete the following table b)

This table provides a historical comparison point for the current reporting period and since it is historical information it does not have to be updated on an annual basis. Institutions should submit responses in the early 2022 data collection process. However, if institutions need more time, they can submit responses in the early 2023 data collection process

Gender (IPEDS categories)



WOMEN

Number of degree/certificate seeking students enrolled during the calendar year

Degree/Cert Seeking Students 185

Number of degree/certificate seeking students who completed a program at your institution during the calendar year Students Completed

19

Number of degree/certificate seeking students who did not complete calendar year but were still enrolled at your institution (i.e., last enrollment record at the end of the calendar year is not a withdraw record)

Students Did Not Complete 147

Number of degree/certificate seeking students who did not complete calendar year and withdrew from your institution (i.e., no completion record and the last enrollment record at the end of the calendar year is a withdraw record)

Students Withdrew 19

Gender (IPEDS categories)



MFN

Number of degree/certificate seeking students enrolled during the calendar year

Degree/Cert Seeking Students

Number of degree/certificate seeking students who completed a program at your institution during the calendar year Students Completed

6

Number of degree/certificate seeking students who did not complete calendar year but were still enrolled at your institution (i.e., last enrollment record at the end of the calendar year is not a withdraw record)

Students Did Not Complete

49

Number of degree/certificate seeking students who did not complete calendar year and withdrew from your institution (i.e., no completion record and the last enrollment record at the end of the calendar year is a withdraw record)

Students Withdrew

Age (IPEDS categories)
AGES 25 AND OLDER

Number of degree/certificate seeking students enrolled during the calendar year

Degree/Cert Seeking Students 241

Number of degree/certificate seeking students who completed a program at your institution during the calendar year Students Completed 25

Number of degree/certificate seeking students who did not complete calendar year but were still enrolled at your institution (i.e., last enrollment record at the end of the calendar year is not a withdraw record)

Students Did Not Complete 192

Number of degree/certificate seeking students who did not complete calendar year and withdrew from your institution (i.e., no completion record and the last enrollment record at the end of the calendar year is a withdraw record)

Students Withdrew 24

Age (IPEDS categories) **U AGES 24 AND YOUNGER**

Number of degree/certificate seeking students enrolled during the calendar vear

Degree/Cert Seeking Students

Number of degree/certificate seeking students who completed a program at your institution during the calendar year Students Completed

Number of degree/certificate seeking students who did not complete calendar year but were still enrolled at your institution (i.e., last enrollment record at the end of the calendar year is not a withdraw record)

Students Did Not Complete

Number of degree/certificate seeking students who did not complete calendar year and withdrew from your institution (i.e., no completion record and the last enrollment record at the end of the calendar year is a withdraw record)

Students Withdrew

 \cap

Age (IPEDS categories) AGE NOT AVAILABLE IN ADMINISTRATIVE RECORDS (E.G., IPEDS, FAFSA, ETC.)

Number of degree/certificate seeking students enrolled during the calendar year

Degree/Cert Seeking Students

Number of degree/certificate seeking students who completed a program at your institution during the calendar year Students Completed

0

Number of degree/certificate seeking students who did not complete calendar year but were still enrolled at your institution (i.e., last

enrollment record at the end of the calendar year is not a withdraw record)

Students Did Not Complete

Number of degree/certificate seeking students who did not complete calendar year and withdrew from your institution (i.e., no completion record and the last enrollment record at the end of the calendar year is a withdraw record)

Students Withdrew

Calendar year 2019 O



Complete the following table

This table provides a historical comparison point for the current reporting period and since it is historical information it does not have to be updated on an annual basis. Institutions should submit responses in the early 2022 data collection process. However, if institutions need more time, they can submit responses in the early 2023 data collection process

Gender (IPEDS categories)



WOMFN

Number of degree/certificate seeking students enrolled during the calendar year

Degree/Cert Seeking Students 133

Number of degree/certificate seeking students who completed a program at your institution during the calendar year Students Completed

18

Number of degree/certificate seeking students who did not complete calendar year but were still enrolled at your institution (i.e., last enrollment record at the end of the calendar year is not a withdraw record)

Students Did Not Complete 98

Number of degree/certificate seeking students who did not complete calendar year and withdrew from your institution (i.e., no completion

record and the last enrollment record at the end of the calendar year is a withdraw record)

Students Withdrew 17

Gender (IPEDS categories) U

MEN

Number of degree/certificate seeking students enrolled during the calendar year

Degree/Cert Seeking Students 33

Number of degree/certificate seeking students who completed a program at your institution during the calendar year Students Completed 6

Number of degree/certificate seeking students who did not complete calendar year but were still enrolled at your institution (i.e., last enrollment record at the end of the calendar year is not a withdraw record)

Students Did Not Complete 25

Number of degree/certificate seeking students who did not complete calendar year and withdrew from your institution (i.e., no completion record and the last enrollment record at the end of the calendar year is a withdraw record)

Students Withdrew

Age (IPEDS categories)
AGFS 25 AND OLDER

Number of degree/certificate seeking students enrolled during the calendar year

Degree/Cert Seeking Students 161

Number of degree/certificate seeking students who completed a program at your institution during the calendar year Students Completed

23

Number of degree/certificate seeking students who did not complete

calendar year but were still enrolled at your institution (i.e., last enrollment record at the end of the calendar year is not a withdraw record)

Students Did Not Complete 120

Number of degree/certificate seeking students who did not complete calendar year and withdrew from your institution (i.e., no completion record and the last enrollment record at the end of the calendar year is a withdraw record)

Students Withdrew 18

Age (IPEDS categories)
AGFS 24 AND YOUNGER

Number of degree/certificate seeking students enrolled during the calendar year

Degree/Cert Seeking Students 5

Number of degree/certificate seeking students who completed a program at your institution during the calendar year Students Completed
1

Number of degree/certificate seeking students who did not complete calendar year but were still enrolled at your institution (i.e., last enrollment record at the end of the calendar year is not a withdraw record)

Students Did Not Complete

Number of degree/certificate seeking students who did not complete calendar year and withdrew from your institution (i.e., no completion record and the last enrollment record at the end of the calendar year is a withdraw record)

Students Withdrew

1

Age (IPEDS categories)
AGE NOT AVAILABLE IN ADMINISTRATI

AGE NOT AVAILABLE IN ADMINISTRATIVE RECORDS (E.G., IPEDS, FAFSA, ETC.)

Number of degree/certificate seeking students enrolled during the calendar year

Degree/Cert Seeking Students

Number of degree/certificate seeking students who completed a program at your institution during the calendar year Students Completed

Number of degree/certificate seeking students who did not complete calendar year but were still enrolled at your institution (i.e., last enrollment record at the end of the calendar year is not a withdraw record)

Students Did Not Complete

Number of degree/certificate seeking students who did not complete calendar year and withdrew from your institution (i.e., no completion record and the last enrollment record at the end of the calendar year is a withdraw record)

Students Withdrew

C

FTE Positions

11) Provide the number of full-time equivalent (FTE) positions as of the listed reporting dates by IPEDS categories. (The number of FTE positions includes all staff regardless of whether the position is funded by Federal, State, local, or other funds—including instructional and non-instructional staff and contractors—and equals the sum of the number of full-time positions plus the full-time equivalent of the number of part-time positions).

Instructional Staff

An occupational category that is comprised of staff who are either: 1) Primarily Instruction or 2) Instruction combined with research and/or public service. The intent of the Instructional Staff category is to include all individuals whose primary occupation includes instruction at the institution.

- a) Full-time equivalent (FTE) positions as of
- b) Full-time equivalent (FTE) positions as of
- c) Full-time equivalent (FTE) positions as of

November 1, November 1, 2018 2019 2020 0 0

d) Full-time equivalent (FTE) positions as of November 1, 2021

0

Non-Instructional Staff

- a) Full-time equivalent (FTE) positions as of November 1, 2018
 - 17

- b) Full-time equivalent (FTE) positions as of November 1, 2019
 - 18

- c) Full-time equivalent (FTE) positions as of November 1, 2020
 - 18
- d) Full-time equivalent (FTE) positions as of November 1, 2021

19

Accreditor Approval



a) Did your institution receive temporary approval from your primary accreditor to offer distance education?



b) Did your institution receive permanent approval from your primary accreditor to offer distance education?



- Provide the name of your institution's primary accreditor that provided temporary and/or permanent approval
 - DEAC
- d) Are you accredited by an agency that does not have distance education

within its scope of recognition and therefore relied on COVID-19 flexibilities to offer distance education?

Yes No

Website Policies | API Documentation | Glossary | About the Data | Grantee Help ED.gov